

# SPARE PARTS SECTION Hydraulic Ram Kit

# **Model PBR-10H**

Order Code A365

Edition No : PBR-10H-3

Date of Issue : 07/2020

The following section covers the spare parts diagrams and lists that were current at the time this manual was originally printed. Due to continuous improvements of the machine, changes may be made at any time without notification.

#### **HOW TO ORDER SPARE PARTS**

- 1. Have your machines **model number, serial number & date of manufacture** on hand, these can be found on the specification plate mounted on the machine
- 2. A scanned copy of your parts list/diagram with required spare part/s identified.

#### NOTE: SOME PARTS MAY ONLY BE AVAILABLE AS AN ASSEMBLY

3. Go to <a href="https://www.machineryhouse.com.au/contactus">www.machineryhouse.com.au/contactus</a> and fill out the inquiry form attaching a copy of scanned parts list.

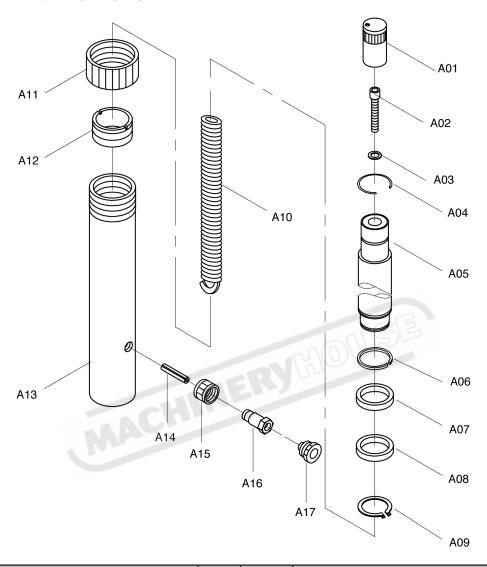
#### **CONTENTS**

#### **Assembly Diagrams**

| TO Tonne Large Hydraulic Ram       | 10 |
|------------------------------------|----|
| 10 Tonne Small Hydraulic Ram       | 11 |
| 4 Tonne Large Hydraulic Ram        | 12 |
| 4 Tonne Mini Hydraulic Ram         | 13 |
| 2 Tonne Hydraulic Ram              | 14 |
| 5 Tonne Hydraulic Pull Ram         | 15 |
| 2 Tonne Hydraulic Pull Ram Diagram | 16 |
| 2 Tonne Hydraulic Pull Ram List    | 17 |



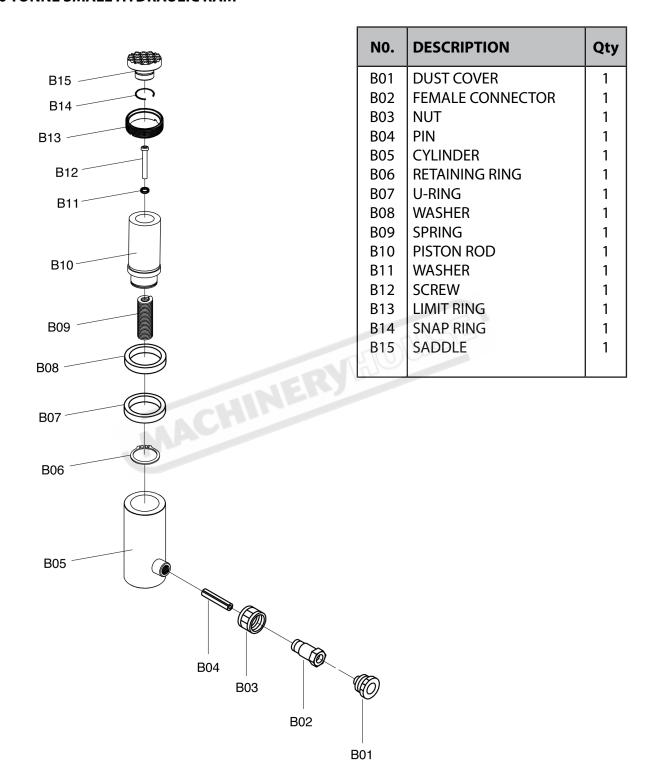
#### 10 TONNE LARGE HYDRAULIC RAM



| NO. | DESCRIPTION      | Qty | NO. | DESCRIPTION      | Qty |
|-----|------------------|-----|-----|------------------|-----|
| A01 | PISTON ROD COVER | 1   | A10 | SPRING           | 1   |
| A02 | SCREW            | 1   | A11 | CYLINDER COVER   | 1   |
| A03 | COPPER PAD       | 1   | A12 | LIMIT RING       | 1   |
| A04 | SNAP RING        | 1   | A13 | CYLINDER         | 1   |
| A05 | PISTON ROD       | 1   | A14 | PIN              | 1   |
| A06 | RING             | 1   | A15 | NUT              | 1   |
| A07 | WASHER           | 1   | A16 | FEMALE CONNECTOR | 1   |
| A08 | U-RING           | 1   | A17 | DUST COVER       | 1   |
| A09 | RETAINING RING   | 1   |     |                  |     |
|     |                  |     |     |                  |     |

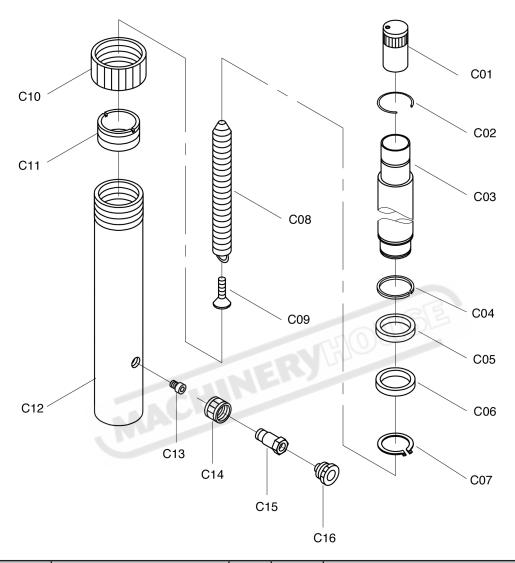


#### **10 TONNE SMALL HYDRAULIC RAM**





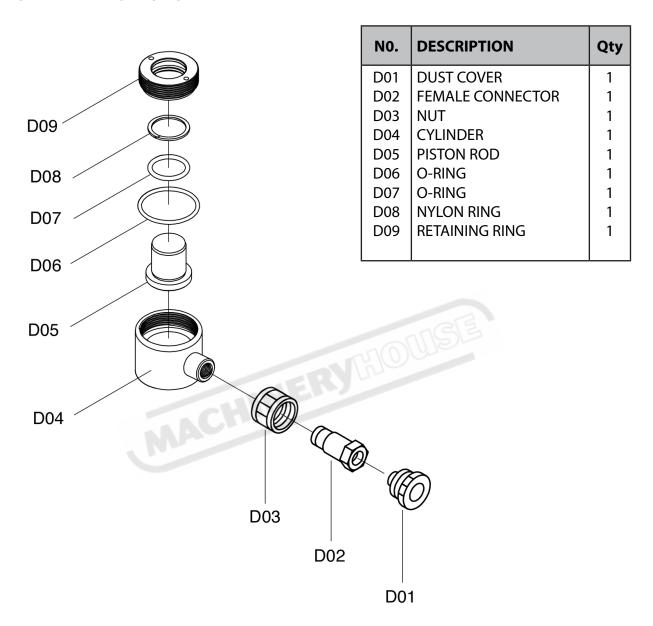
#### **4 TONNE LARGE HYDRAULIC RAM**



| NO. | DESCRIPTION      | Qty | NO. | DESCRIPTION      | Qty |
|-----|------------------|-----|-----|------------------|-----|
| C01 | PISTON ROD COVER | 1   | C09 | SCREW            | 1   |
| C02 | SNAP RING        | 1   | C10 | CYLINDER COVER   | 1   |
| C03 | PISTON ROD       | 1   | C11 | LIMIT RING       | 1   |
| C04 | RING             | 1   | C12 | CYLINDER         | 1   |
| C05 | WASHER           | 1   | C13 | SCREW            | 1   |
| C06 | U-RING           | 1   | C14 | NUT              | 1   |
| C07 | RETAINING RING   | 1   | C15 | FEMALE CONNECTOR | 1   |
| C08 | SPRING           | 1   | C16 | DUST COVER       | 1   |
|     |                  |     |     |                  |     |

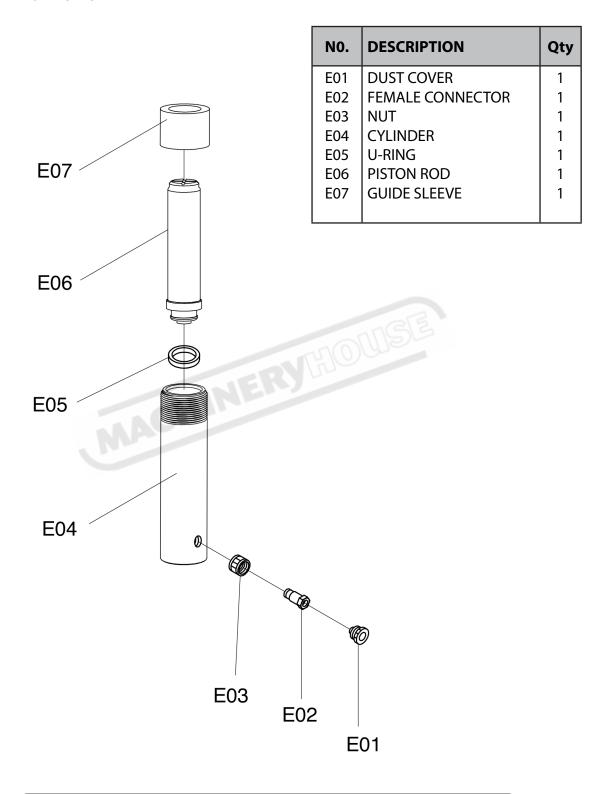


#### **4 TONNE MINI HYDRAULIC RAM**



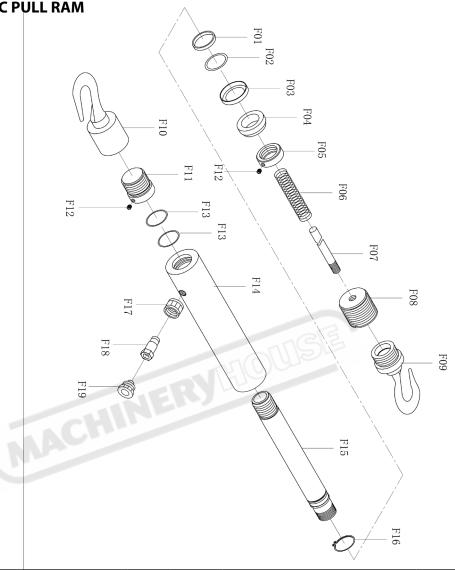


#### **2 TONNE HYDRAULIC RAM**





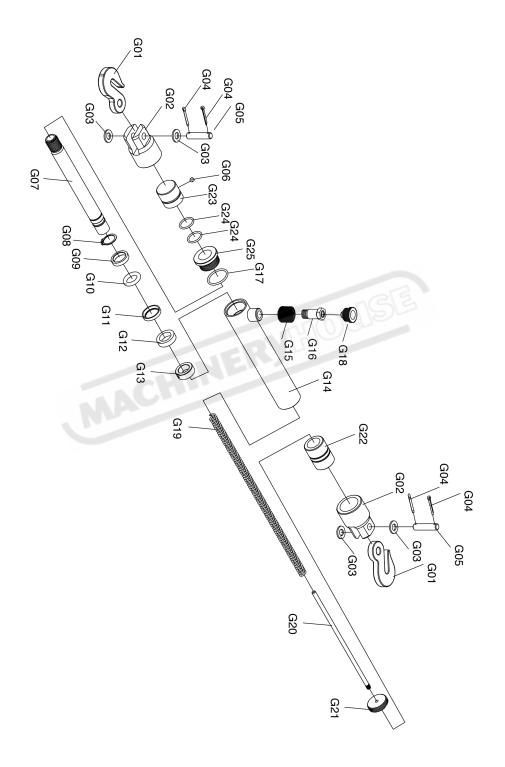
# **5 TONNE HYDRAULIC PULL RAM**



| NO. | DESCRIPTION | Qty | NO. | DESCRIPTION      | Qty |
|-----|-------------|-----|-----|------------------|-----|
| F01 | WASHER      | 1   | F11 | NUT              | 1   |
| F02 | O-RING      | 1   | F12 | SCREW            | 2   |
| F03 | WASHER      | 1   | F13 | O-RING           | 2   |
| F04 | WASHER      | 1   | F14 | CYLINDER         | 1   |
| F05 | SCREW       | 1   | F15 | PISTON ROD       | 1   |
| F06 | SPRING      | 1   | F16 | RETAINING RING   | 1   |
| F07 | SHAFT       | 1   | F17 | NUT              | 1   |
| F08 | NUT         | 1   | F18 | FEMALE CONNECTOR | 1   |
| F09 | воттом ноок | 1   | F19 | DUST COVER       | 1   |
| F10 | ТОР НООК    | 1   |     |                  |     |
|     |             |     |     |                  |     |



# **2 TONNE HYDRAULIC PULL RAM DIAGRAM**





#### **2 TONNE HYDRAULIC PULL RAM PARTS LIST**

| NO. | DESCRIPTION    | Qty | NO. | DESCRIPTION      | Qty |
|-----|----------------|-----|-----|------------------|-----|
| G01 | ноок           | 2   | G14 | CYLINDER         | 1   |
| G02 | COUPLING       | 2   | G15 | NUT              | 1   |
| G03 | WASHER         | 4   | G16 | FEMALE CONNECTOR | 1   |
| G04 | COTTER PIN     | 4   | G17 | O-RING           | 1   |
| G05 | PIN            | 2   | G18 | DUST COVER       | 1   |
| G06 | SCREW          | 1   | G19 | SPRING           | 1   |
| G07 | PISTON ROD     | 1   | G20 | SHAFT            | 1   |
| G08 | RETAINING RING | 1   | G21 | SHAFT BASE       | 1   |
| G09 | LIMIT RING     | 1   | G22 | SCREW COUPLER    | 1   |
| G10 | O-RING         | 1   | G23 | PISTON ROD COVER | 1   |
| G11 | WASHER         | 1   | G24 | O-RING           | 2   |
| G12 | WASHER         | 1   | G25 | PLUG             | 1   |
| G13 | NUT            | 1   |     | 25               |     |
|     |                |     |     | -1156            |     |